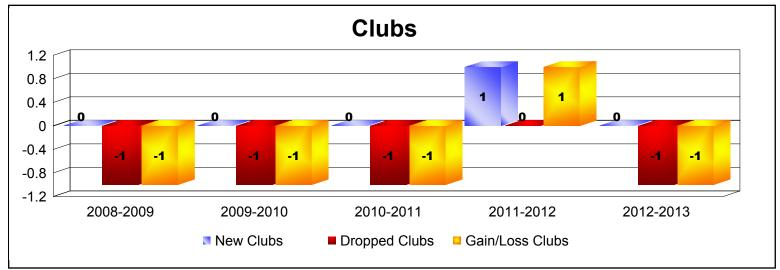
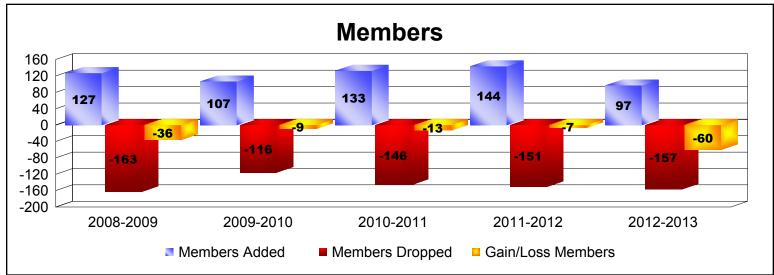
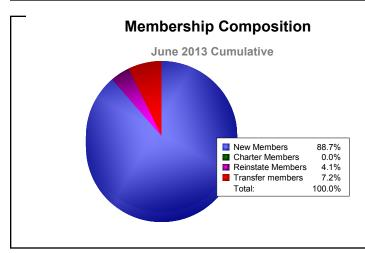
District 29 L

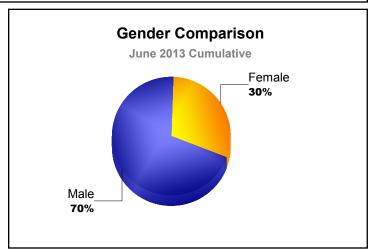
As of June 2013 Cumulative

| Year | New Clubs | Dropped Clubs | Gain/ Loss Clubs | New Members | Charter Members | Reinstate Members | Transfer Members | Total Member Added | Total Members Dropped | Gain/ Loss Members |
|-----------|--------------|------------------|------------------------|----------------|--------------------|----------------------|---------------------|--------------------------|-----------------------------|--------------------------|
| 2008-2009 | 0 | -1 | -1 | 116 | 0 | 6 | 5 | 127 | -163 | -36 |
| 2009-2010 | 0 | -1 | -1 | 97 | 0 | 3 | 7 | 107 | -116 | -9 |
| 2010-2011 | 0 | -1 | -1 | 112 | 0 | 3 | 18 | 133 | -146 | -13 |
| 2011-2012 | 1 | 0 | 1 | 99 | 27 | 16 | 2 | 144 | -151 | -7 |
| 2012-2013 | 0 | -1 | -1 | 86 | 0 | 4 | 7 | 97 | -157 | -60 |
| Average | 0 | -1 | -1 | 102 | 5 | 6 | 8 | 122 | -147 | -25 |









MBR0065 Page 1 of 1 9/12/2013 11:18:48AM